
Visibility, Analysis and Process



The ABC of Spend Analysis

Presented by Jon Hansen



How do you view spend?








Which view provides the greatest depth?



What is the Truth behind the numbers?





The Virginia Story . . .

... A Tale of Two Spends



Actual Spend versus Adjusted Spend

Or

Payment versus original purchase price



Are you seeing the "TRUE" picture?





Transportation contract

Original purchase \$900 million dollars in 2012...

... Adjusted Spend based on actual payment of \$100 million (\$800 million less) in **2014**



What is the problem?





First let's talk about consequences . . .



Impacts Budgets

• Impacts FTEs

• Impacts Performance Assessments

What other impacts?



- You are at 43% of your SWAM target
- Out of nowhere you are hit with an adjusted spend based on payment as opposed to original purchase estimate
- You are now at 20% of your SWAM target instead of 43%
- Transparency triggers a response in terms of public reaction



Which problem do you solve?





Original Purchase


Adjusted Spend







Don't forget about the Unintended Consequences





Back to the Beginning!





- Awareness
- Standardization
- Understanding



If you can't measure it, you can't manage it.

Peter Drucker





How do you view spend?





Which view provides the greatest depth?



What is the Truth behind the numbers?

